




Sea Kids

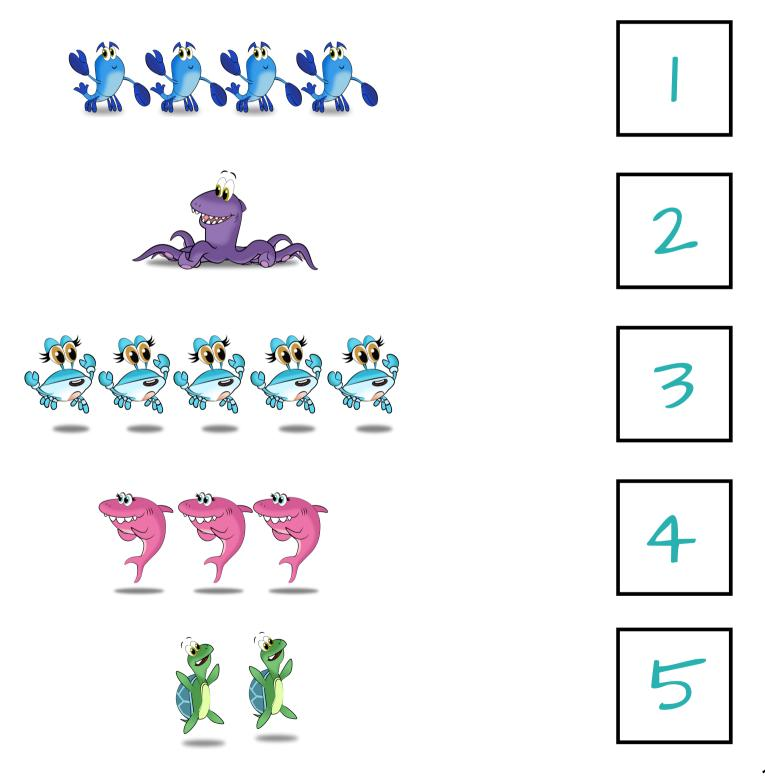
Math Activities





Count the Characters

First, count the group of characters. Then, draw a line to the correct number!

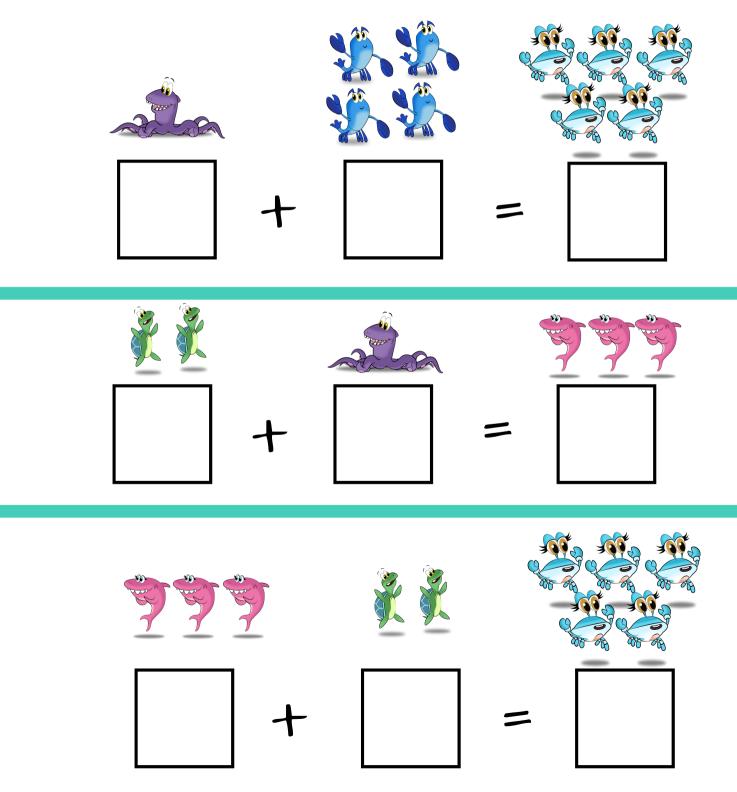


Count the Characters

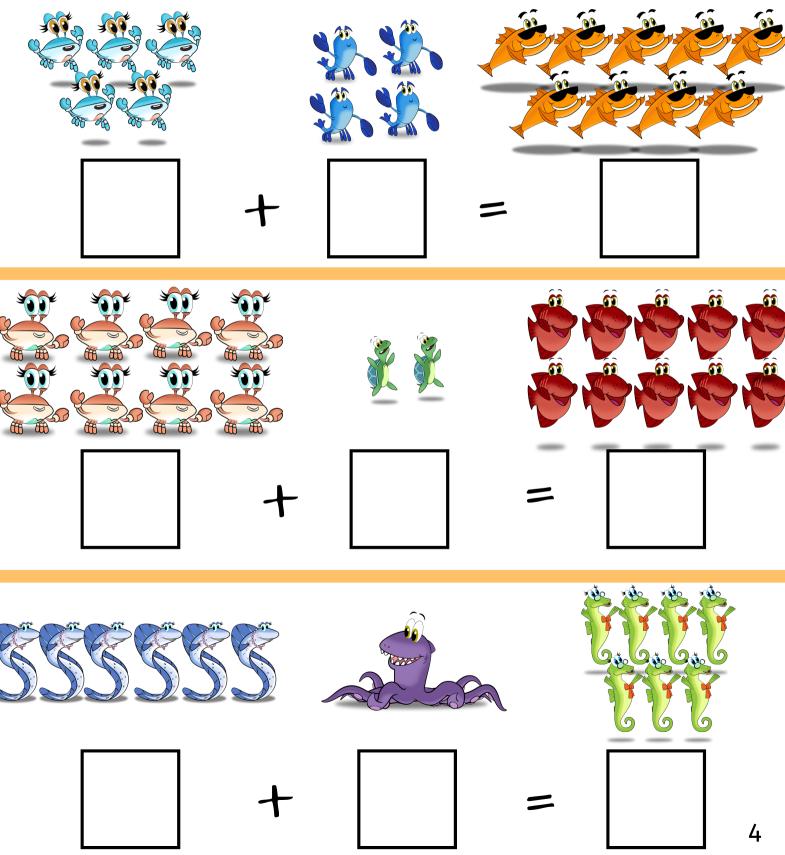


Add the Characters

Count the characters that are over each box. Write the number in each box. Add the first two boxes. Does your answer match the number in the third box?

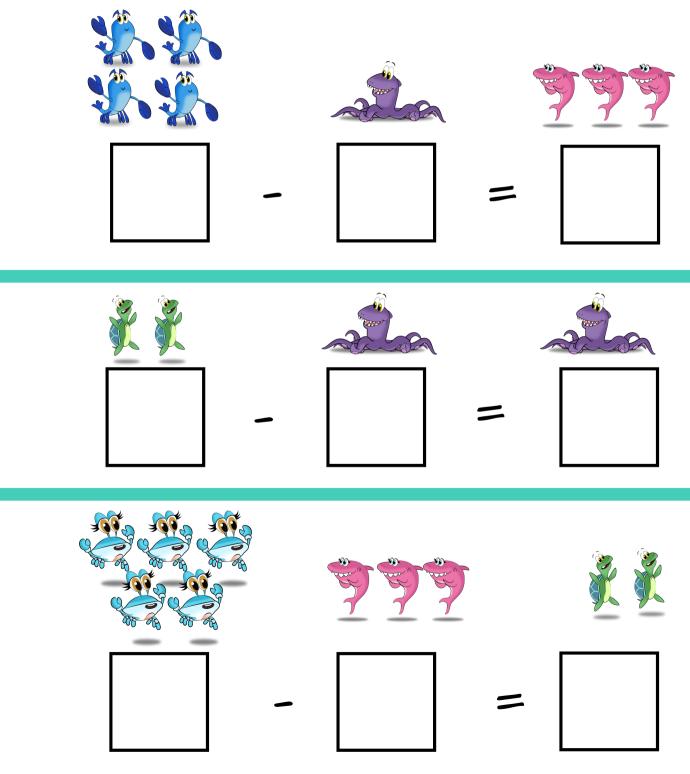


Add the Characters

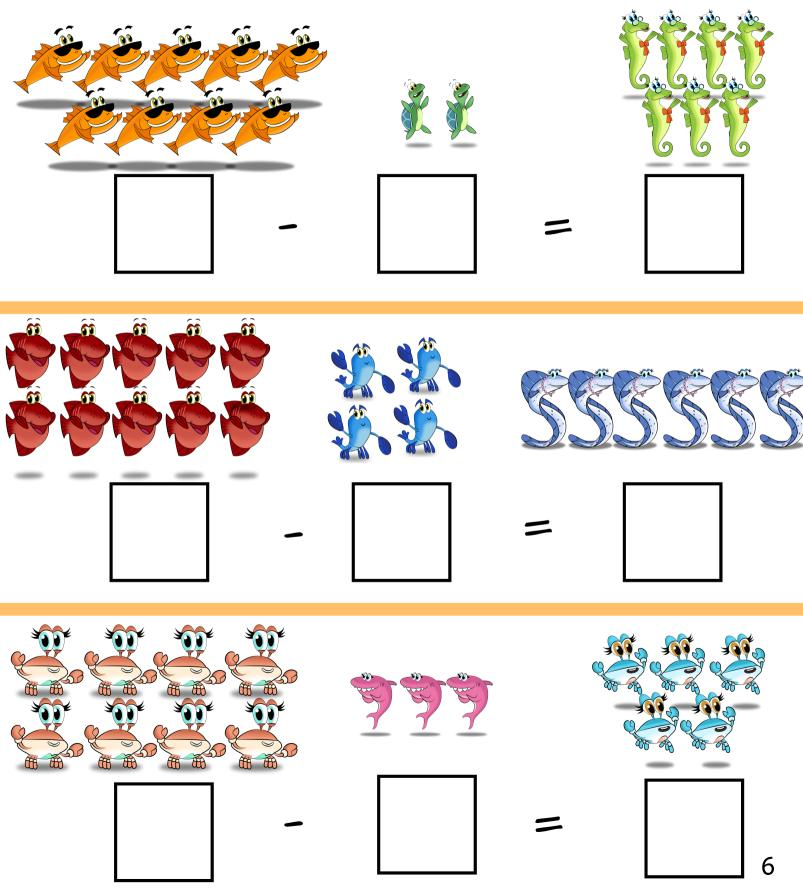


Subtract the Characters

Count the characters that are over each box. Write the number in each box. Subtract the first two boxes. Does your answer match the number in the third box?



Subtract the Characters



Bible Trivia!

*All Bible verses are referenced in NIV.

Read Matthew 2:1-12.
How many gifts were presented to baby Jesus?




Read Genesis 6:9-22How many of each kind of all living creatures did God command Noah to bring on the ark?



Read Deuteronomy 5:1-22 How many commandments did God write?



Read Matthew 10:1-8 How many apostles did Jesus send out?



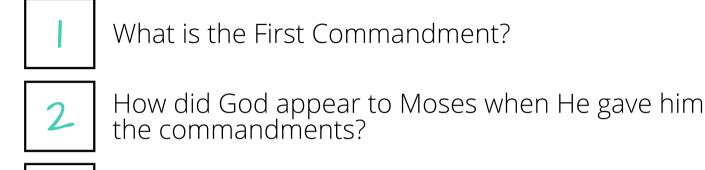
Read Genesis 2:1-3
How many days did it take to create the heavens and earth?





Moses and the Ten Commandments


Use Deuteronomy 5:1-22 to answer these questions.



- What did God write the commandments on?
- 4 If you use the Lord's name in vain, which commandment are you breaking?
- 5 How do you honor God?
- If you use disobey your mother or father, which commandment are you breaking?
- How do you honor your mother and your father?
- 8 How do you observe the Sabbath day?
- 9 If you saw someone steal, what would you do?
- If someone lies to you and you find out, what should you do?

8

Color these Pages!







Answer Sheet

Bible Trivia!

- 1. 3
- 2 2
- 3.10
- 4. 12
- 5.7

The Ten Commandments Questions

- 1.1 am the Lord your God/Love God more than anything in the world. 2. As a fire on a mountain.
- 3. He wrote them on two stone tablets...
- 4. The Third Commandment.
- 5. Let the child express in his/her words or pictures.
- 6. The Fifth Commandment.
- 7. Let the child express in his/her words or pictures. 8. Let the child express in his/her words or pictures.
- 9. Let the child express in his/her words or pictures.
- 10. Let the child express in his/her words or pictures.